

CHROMA METER CR-400/410

23



Introducing the successor to the Konica Minolta CR-300/310, our best-selling colorimeter globally accepted as the standard in a wide range of industries.

CR-400

Measurement area Ø8mm

CR-410

Measurement area ø50mm



Data Processor DP-400

The measuring head can perform measurement alone.

The measuring head is detachable from the data processor. Now, you can take measurements directly with the head alone. What's more, you can connect the measuring head directly to a PC. Simply install our optional software, and your PC can function as the data processor.

User-defined evaluation formulas freely set up.

The CR-400 Series features a User Index function that allows you to configure the evaluation formula and color-calculation formula as desired. This feature is intended to meet the needs of color-control applications in which industry-specific or customized evaluation formulas are used instead of the versatile color system and standard evaluation formula such as L*a*b*.

(Settings can be configured via a PC with optional software installed.)

Abundant accessories applicable to various materials.

A varied selection of accessories is available to accommodate various types of targets including powder, paste and opaque liquids.

Compact data processor incorporates a high-speed printer.

The compact, lightweight data processor is battery-operated* and features a built-in high-speed printer. Its size and weight are approximately one-half those of the conventional DP-300 Series. In addition, the CR-400 Series is designed with a detachable shoulder strap for easier portability. *An AC adapter is included as a standard accessory.

Full data compatibility with the CR-300/310 series

To ensure data compatibility, the CR-400 Series utilizes the same illumination-viewing optical system as the conventional CR-300/310 Series. As a result, those upgrading from the preceding model can make full use of their existing data.

Easy-to-understand the name on the buttons, ensure smooth measurement and setting operations.

Achieves exceptional accuracy

Inter-instrument agreement : CR-400: ΔE^*ab within 0.6

CR-410: ΔE^* ab within 0.8

Repeatability: within ∆E*ab 0.07

User calibration function ensures higher accuracy. (Settings can be configured with the data processor or via a PC with optional software installed.)

Color difference tolerance can be set to perform PASS/WARN/FAIL

(Settings can be configured with the data processor or via a PC with optional software installed.)

- Offers a wider range of color systems than the CR-300/310 Series.
- The measuring head alone can store up to 1,000 measurements. When the data processor is connected, up to 2,000 measurements can be stored. (The measuring head can store up to 100 color-difference target colors with or without the data processor connected.)
- Capable of displaying color-difference graphs that provide a visual representation of the color difference.

 (When connected to data processor)
- A simple, cellular-phone-type text entry system is provided for entering the names of color-difference target colors and calibration channels.

 (When connected to data processor)
- Features a large, easy-to-see LCD with a built-in backlight.
- The LCD offers six user-selectable languages for the display mode, including English and Japanese.

 (When connected to data processor)

Can be powered with rechargeable batteries for reduced operating costs.

The CR-400/410 Series really shows its abilities in these applications.

When measuring powders or pastes



With the varied accessories, you can measure targets with diverse profiles.

Granular-Materials
Attachment CR-A50









When color control is performed with a customized evaluation formula, instead of the versatile color system



User-defined evaluation formulas can be entered as desired. Now, you can control color with customized evaluation formulas.



Note: The evaluation formula and grade indicated above are hypothetical examples used only to demonstrate the user index function.



When a compact colorimeter is needed in the field



The measuring head can be used independently of the data processor. This is advantageous when portability is required or limited space is available.





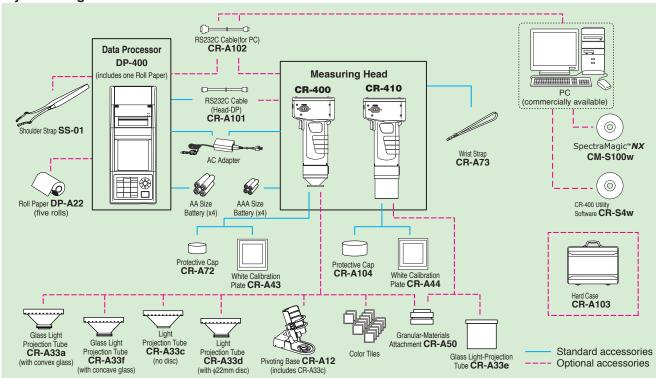
When measurements need to be printed on-site for labeling of samples



The compact data processor features a built-in printer for superior mobility.



System Diagram




Optional Accessories



Granular-Materials Attachment **CR-A50**

With the Granular-Materials Attachment CR-A50, the color of powders, pastes, grains, and other granular substances can be easily and accurately measured.



Glass Light-Projection Tube **CR-A33f** (For CR-400) and **CR-A33e** (For CR-410) Glass Light-Projection Tube CR-A33f and CR-A33e have a glass plate at the tip and can be used for measuring wet surfaces or for ensuring that materials such as textiles are flat during measurements.



Pivoting Base CR-A12 (For CR-400) Attaching the Pivoting Base CR-A12 to the Measuring head of the CR-400 ensures greater stability and accuracy in measurements Light-Projection Tube CR-A33c is also included.

SpectraMagic™*NX*

Supports Windows® Vista/7/8/8.1

SpectraMagic™ NX enables you to perform comprehensive color inspection and analysis of incoming raw materials, in process production, and outbound color critical goods and materials in virtually any industry. With SpectraMagic™NX you can insert digital images with measured data. Measure samples in any of 8 universally accepted color spaces. Select from 16 illuminants, and up to 40 indices to determine specific color and appearance properties, such as brightness, haze, yellowness, opacity and strength. You can even configure up to 8 customized color equations. Reports range from simple Pass/Fail to trend charts, histograms, color plots, and spectral graphs. SpectraMagic™ NX comes with predefined templates, or you can create your own templates. For illustrations and explanations to understanding color and color measurement technology, there is a link to Konica Minolta's well known and respected "Precise Color Communication"

Specifications

-			
	Color space	L*a*b*, L*C*h, Lab99, L0 Yxy, L*u'v', L*u*v*, Mun differences (excluding N	
	Index	WI (CIE 1982, ASTM E Taube, Stensby, Ganz) D1925-70, ASTM E313 DIN6167), WB (B ASTN Depth (ISO 105.A06), F Gray scale(ISO 105.A0	
	Color difference equation	ΔE*ab (CIE 1976), ΔE*9- (CIE 2000), ΔE99 (DIN9 (I:c), FMC-2, NBS 100,	
	Observer	2 Standard Observer	
	Illuminant	C, D65	
	Graph display	L*a*b* absolute value, Δ distribution), Hunter Lab a ΔLab (color difference distribhistogram of each color	

	Color space	L*a*b*, L*C*h, Labee, LChee, XYZ, Hunter Lab, Yxy, L*u'v', L*u*v*, Munsell, and their color differences (excluding Munsell)
	Index	WI (CIE 1982, ASTM E313-73, Hunter, Berger, Taube, Stensby, Ganz), Tint(Ganz), YI (ASTM D1925-70, ASTM E313-73, ASTM E313-96, DIN6167), WB (B ASTM E313-73), Standard Depth (ISO 105.A06), RxRyRz, Gray scale(ISO 105.A05)
	Color difference equation	ΔE* _{ab} (CIE 1976), ΔE* ₉₄ (CIE 1994), ΔE ₀₀ (CIE 2000), ΔE ₉₉ (DIN99), ΔE (Hunter), CMC (I:c), FMC-2, NBS 100, NBS 200
Observer Illuminant		2 Standard Observer
		C, D65
	Graph display	L*a*b* absolute value, AL*a*b* (color difference distribution), Hunter Lab absolute value, Hunter ALab (color difference distribution), Trend chart and histogram of each color space and color difference equation, Pseudo Color display

System requirements

OS: Windows® Vista Business 32 bit, 64 bit
Windows® 7 Professional 32 bit, 64 bit
Windows® 8 Pro 32 bit, 64 bit
Windows® 8.1 Pro 32 bit, 64 bit
The hardware of the computer system to be used must meet or
exceed the greater of the recommended system requirements
for the compatible OS being used or the following specifications. CPU: Pentium® III 600 MHz equivalent or faster

Memory: 128 MB or more (256 MB or more recommended) Hard disk: 450 MB or more of free space for installation

Display:Resolution: 1,024 x 768 dots or more/ 16-bit colors or more

Resolution: 1,024 x 768 dots or more/ 16-bit colors or more DVD-ROM drive (required for installation); one free USB port for protection key; one free port (serial port or additional USB port) for connection to instrument when connecting via cable (or USB port for USB Bluetooth* adapter when using a USB Bluetooth* adapter for performing communication with CM-700d or CM-600d via Bluetooth*); Internet Explorer Version. 5 01 or later

CR-400 Utility Software CR-S4w

- To take measurements or change the measurement parameters of the CR-400/410 Series, you can control the unit with a PC.
- Measurement data can be transferred directly to a Microsoft Excel® file by means of the OLE function.
 - (Excel® 97/2000/2002/2007 is required to use the Excel® transfer function.)
- Calibration data and color-difference reference color data can be uploaded or modified



System requirements

Windows® XP Professional 32 bit SP3, 64 bit SP2 Windows® 7 Professional 32 bit, 64 bit Windows® 8 Pro 32 bit, 64 bit OS Pentium® 166MHz or higher Memory 32MB or higher 100MB or more free space Display resolution VGA (640× 480) or higher

- Windows® is a trademark or registered trademark of Microsoft Corporation in the USA and other countries.

 Pentium® is a trademark of Intel Corporation in the USA and

- other countries.

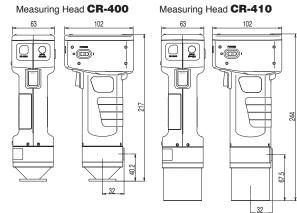
 Bluetooth* is a registered trademark of Bluetooth SIG, Inc. and is used under license agreement.

 The specifications and appearance shown herein are subject to change without notice.

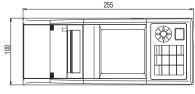
Specifications

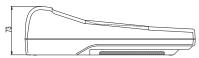
Name	Chroma Meter Measuring Head			
Model	CR-400 Head	CR-410Head		
Illumination/viewing system	Diffuse illumination/0 viewing angle	Wide-area illumination/0 viewing angle		
	(Specular component included/Conforms	(Specular component included)		
	to JIS Z 8722 condition c standard.)	, , , , , , , , , , , , , , , , , , , ,		
Detector	Silicone photo cells (6)			
Display range	Y: 0.01 to 160.00% (reflectance)			
Light source	Pulsed xenon lamp			
Measurement time	1 seconds.			
Minimum measurement interval	3 seconds.			
Battery performance	Approx. 800 measurements			
	(when using batteries under company t	esting Konica Minolta's conditions)		
Measurement/illumination area	φ8/φ11	φ50/φ53		
Repeatability	Within ΔE*ab0.07 standard deviation (when the white calibration plate			
	is measured 30 times at intervals of 10 seconds)			
Inter-instrument	ΔE*ab: within 0.6	ΔE*ab: within 0.8		
agreement	Average of 12 BCRA series II colors			
Observer	2 degrees Closely matches CIE 1931 Standard Observers: (x̄2λ, ȳλ, z̄λ)			
Illuminant *1	C, D ₆₅			
Display *1	Chroma values, color difference values, PASS/WARN/FAIL display			
Tolerance judgment *1	Color difference tolerance (box tolerance and elliptical tolerance)			
Colorimetric data/	XYZ, Y x y, L*a*b*, Hunter Lab, L*C*h, Munsell (only illuminant C), CMC(I:c), CIE1994, Lab99,			
indexes	LCh99, CIE2000, CIE WI•Tw (only illuminant Des), WI ASTM E313 (only illuminant C),			
	YI ASTM D1925 (only illuminant C), YI	ASTM E313 (only illuminant C),		
	User index (up to six can be registered	from computer)		
Languages	Operating keys : English			
	LCD : English (default)			
	(LCD : German, French, Italian, Spanis			
Data memory	1,000 (measuring head and data processor save different data)			
Color difference target colors				
Calibration channels *1	20 channels (ch00 : white calibration, ch01 to ch19 : user calibration)			
Display	Dot-matrix LCD with back light (15 chars x 9 lines + 1 line for icon display)			
Interface	RS-232C compliant (for data processor/PC)			
	* Baud rate: 4800, 9600, 19200 (bps), set at			
Power	4 AAA size alkaline or Ni-MH batteries,			
	AC Adapter AC120V ∼ 50-60Hz (for N.America and Japan)			
	AC230V			
Size (W x H x D)	102 x 217 x 63 mm	102 x 244 x 63 mm		
Weight	Approx. 550g Approx. 570g			
	(including 4 AAA size batteries and not			
Operation temperature/	0 to 40 C, relative humidity 85% or less (at 35 C) with no condensation			
humidity range	* Operating temperature/humidity range of products for North America : 5 to 40 C, relative humidity 80% or less (at 31 C) with no condensation			
	-20 to 40 C, relative humidity 85% or less (at 35 C) with no condensation			
Other	LCD back light ON/OFF function (when ON, back light stays ON for 30			
	seconds after last key or measurement			
*1 indicates when connected to the Data Processor or when not set using the Data Processor or the optional software.				

Dimensions (Units: mm)



Data Processor **DP-400**





indicates when connected to the Data Processor or when not set using the Data Processor or the optional software,

that some of the function are not available when the measuring head is not connected.				
Name	Data Processor			
Model	DP-400			
Display range	Y: 0.01 to 160.00% (reflectance)			
Measurement time *2	1 Seconds.			
Minimum measurement interval *2	3 Seconds.			
Battery performance	Approx. 800 measurements (when using batteries under company testing Konica Minolta's conditions)			
Illuminant	C, Des			
Display	Chroma values, color difference values, color difference graphs, PASS/WARN/FAIL display			
Tolerance judgment *2	Color difference tolerance (box tolerance and elliptical tolerance) Only for the display function			
Colorimetric data/	XYZ, Y x y, L*a*b*, Hunter Lab, L*C*h, Munsell (only illuminant C), CMC (l:c), CIE1994, Lab99,			
indexes	LCh99, CIE2000, CIE WI-Tw (only illuminant D₅5), WI ASTM E313 (only illuminant C),			
	YI ASTM D1925 (only illuminant C), YI ASTM E313 (only illuminant C),			
	User index (up to six registered in the Measuring Head can be used)			
Languages	Operating keys: English, LCD: English (default), German, French, Italian, Spanish, Japanese			
Data memory	Max. 2,000 pieces of data (divisible into 100 pages)			
	Deletion and Undoing selected stored data (one piece of data or all data) are possible			
Color difference target colors *2	or difference target colors *2 Only for the operating function (100 pieces of data when the measuring head is connected; input of			
	measurement values or numeric) (independent of page function)			
Calibration channels *2				
	(ch00: white calibration; ch01 to ch19: user calibration)			
Page function	100 pages			
Display	Dot-matrix LCD with back light (16 chars x 9 lines + 1 line for icon display) Contrast adjustment			
Printer	384 dot line thermal printer (can also print graphs) Automatically prints out all measurement results (can be set not to print)			
Statistical function	Maximum, minimum, average, and standard deviation			
Automatic measurement *2				
	Timer: 3seconds. to 99 minutes.			
	(Some measurement modes require more than 3 seconds.)			
Interface	RS-232C compliant Baud rate (bps) : 19,200 fixed (when connected to PC)			
	When measuring head is connected baud rate is automatically set to that of the measurement head			
Power	4 AA size alkaline or Ni-MH batteries,			
	AC Adapter AC120V ∼ 50-60Hz (for N.America and Japan)			
AC230V \sim 50-60Hz (for worldwide except N.America)				
Size (W x H x D)	100 x 73 x 255 mm			
Weight	Approx. 600g (not including batteries and paper)			
Operation temperature/	0 to 40 C, relative humidity 85% or less (at 35 C) with no condensation			
humidity range	* Operating temperature/humidity range of products for North America: 5 to 40 C, relative humidity 80% or less (at 31 C) with no condensation			
Storage temperature/humidity range				
Other	User calibration function (multi-calibration/manual calibration) *2, Measurements for automatic average			
	function, Print ON/OFF function. CR-400 measurement data import function *2, All color space print ON/OFF			
	function, Data protection ON/OFF function. Back light ON/OFF function. Buzzer ON/OFF function. Display			
	color limit function, Remote mode (stored data output), Character input function (alphanumeric)			

■ Standard/Optional Color Data Software **CM-S100w** SpectraMagic™**NX** 0 0 0 CR-400 Utility Software CR-400 Utility Software CR-S4w White Calibration Plate CR-A43 White Calibration Plate CR-A44 0 0 0 • Protective Cap CR-A72 Protective Cap • CR-A104 RS-232C Cable CR-A101(Head-DP) 0 \bigcirc \bigcirc 0 CR-A102(for PC) AC Adapter • • Wrist Stran • CR-A73 Shoulder Strap Hard Case CR-A103 \bigcirc \bigcirc \bigcirc Roll Paper (one roll) Roll Paper DP-A22(five rolls) 0 4 AA Size Batteries 4 AAA Size Batteries • • Glass Light-Projection Tube Glass Light-Projection Tube
CR-A33aff
Light-Projection Tube
CR-A33c/f
CR-A33c/d
CR-A33e
Granular-Materials Attachment
CR-A50
Plusting Base 0 0 0 0 Pivoting Base CR-A12 0 Color Tiles 0

The specifications and appearance shown herein are subject to change without notice.



SAFETY PRECAUTIONS

*2 indicates that part of or all functions are not available when the measurement head is not connected.

For correct use and for your safety, be sure to read the instruction manual before using the instrument

Always connect the instrument to the specified power supply voltage. Improper connection may cause a fire or electric shock.
 Be sure to use the specified batteries. Using improper batteries may cause a fire or electric shock.

KONICA MINOLTA, INC. Konica Minolta Sensing Americas, Inc. Konica Minolta Sensing Europe B.V.

Konica Minolta (CHINA) Investment Ltd.

Osaka, Japan New Jersey, U.S.A. European Headquarter /BENELUX German Office French Office UK Office Italian Office Swiss Office Nordic Office Polish Office SE Sales Division Beijing Office Guangzhou Office

Phone: 888-473-2656 (in USA), 201-236-4300 (outside USA) Nieuwegein, Netherlands München, Germany Roissy CDG, France Warrington, United Kingdom Cinisello Balsamo, Italy Dietikon, Switzerland Västra Frölunda, Sweden Wroclaw, Poland Shanghai, China Beijing, China Guangdong, China Chongqing, China Shandong, China Hubei, China Singapore Goyang-si, Korea

Phone: +31(0)30 248-1193 Phone: +49(0)89 4357 156 0 Phone: +33(0) 1 80 11 10 70 Phone: +44(0) 1925 467300 Phone: +39 02849488.00 Phone: +41 (0) 43 322-9800 Phone: +46 (0) 31 7099464 Phone: +48(0)71 73452-11 Phone: +86-(0)21-5489 0202 Phone: +86-(0)10-8522 1551 Phone: +86-(0)20-3826 4220 Phone: +86-(0)23-6773 4988 Phone: +86-(0)532-8079 1871 Phone: +86-(0)27-8544 9942 Phone: +65 6563-5533 Phone: +82(0)2-523-9726

Fax: 201-785-2482 Fax: +31(0)30 248-1280 Fax: +49(0)89 4357 156 99 Fax: +33(0) 1 80 11 10 82 Fax: +44(0)1925711143 Fax: +39 02849488.30 Fax: +41(0)43 322-9809

Standard accessoryOptional accessory

Fax: +48 (0)71 734 52 10 Fax: +86-(0)21-5489 0005 Fax: +86-(0)10-8522 1241 Fax: +86-(0)20-3826 4223 Fax: +86-(0)23-6773 4799 Fax: +86-(0)532-8079 1873 Fax: +86-(0)27-8544 9991 Fax: +65 6560-9721 Fax: +82(0)31-995-6511

Konica Minolta Sensing Korea Co., Ltd. Addresses and telephone/fax numbers are subject to change without notice. For the latest contact information, please refer to the KONICA MINOLTA Worldwide Offices web page:

Chongqing Office Qingdao Office

Wuhan Office

Konica Minolta Sensing Singapore Pte Ltd.